

Data Sheet B4847





B4847

Low-Loss Filter for Mobile Communication

360,00 MHz

Data Sheet



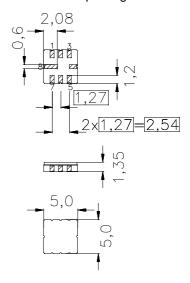
Features

- Low-loss IF filter for mobile telephone
- Channel selection in GSM, PCN systems
- Ceramic SMD package
- Very small size
- High close in selectivity

Terminals

Gold-plated Ni

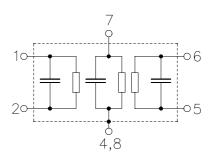
SMD ceramic package QCC8C



Dimensions in mm, approx. weight 0,10 g

Pin configuration

- Input or input ground
 Input or balanced input
 Output or output ground
 Output or balanced output
- 7 External coil 4,8 Case ground 3 To be grounded



Туре	Ordering code	Marking and Package according to	Packing according to
B4847	B39361-B4847-U310	C61157-A7-A56	F61074-V8070-Z000

Electrostatic Sensitive Device (ESD)

Maximum ratings

Operable temperature range	T	- 30 / +85	°C
Storage temperature range	$T_{\rm stg}$	- 35 / +85	°C
DC voltage	$V_{\rm DC}^{\rm ag}$	3	V
Source power	P_{s}	10	dBm



B4847

Low-Loss Filter for Mobile Communication

360,00 MHz

Data Sheet



Characteristics

Ambient temperature: $T = -20^{\circ} \text{C to } +75^{\circ} \text{C}$ Terminating source impedance: $Z_{\text{S}} = 340 \ \Omega \parallel -1,9 \ \text{pF}$ Terminating load impedance: $Z_{\text{L}} = 340 \ \Omega \parallel -1,9 \ \text{pF}$

		min.	typ.	max.	
Nominal frequency	f_{N}	_	360,00	_	MHz
(center frequency between 3 dB points)					
Minimum insertion attenuation					
(including loss in matching elements)		_	4,3	5,0	dB
Amplitude ripple (p-p)	Δα				
f _N -67,7kHz f _N +67,7 kHz		_	0,6	2,0	dB
f_N -80,0kHz f_N +80,0 kHz		_	0,9	3,0	dB
Passband width					
$\alpha_{rel} \leq~3.0~dB$	$B_{3,0dB}$	_	315	_	kHz
Group delay ripple (p-p)					
f _N -67,7 kHz f _N +67,7 kHz		_	0,5	1,8	μs
Relative attenuation (relative to α_{min})	$lpha_{rel}$				
$f_N \pm 400 \text{ kHz} \dots f_N \pm 600 \text{ kHz}$		24	32	_	dB
$f_N \pm 600 \text{ kHz} \dots f_N \pm 800 \text{ kHz}$		38	48	_	dB
$f_N \pm 800 \text{ kHz} \dots f_N \pm 1,6 \text{ MHz}$		42	48	_	dB
$f_N \pm 1,6 \text{ MHz} \dots f_N \pm 5,0 \text{ MHz}$		* 52	54	_	dB
$f_N \pm 5.0 \text{ MHz} \dots f_N \pm 30.0 \text{ MHz}$		55	62	_	dB
Impedance within the pass band					
Input: $Z_{IN} = R_{IN} C_{IN}$		_	340 1,9	_	Ω pF
Output: $Z_{OUT} = R_{OUT} \parallel C_{OUT}$		_	340 1,9	_	Ω pF
Temperature coefficient of frequency 1)	TC_{f}	_	- 0,036	_	ppm/K ²
Turnover temperature		_	28	_	°C

¹⁾ Temperature dependence of f_c : $f_c(T) = f_c(T_0)(1 + TC_f(T - T_0)^2)$

 $^{^*)~}$ In the frequency range from 362,5 MHz to 364,0 MHz there exists one spurious response. The minimum attenuation α_{rel} of this spurious response is more than 48 dB.



B4847

Low-Loss Filter for Mobile Communication

360,00 MHz

Data Sheet

Characteristics

Ambient temperature: $T = -30^{\circ} \text{C to } +85^{\circ} \text{C}$ Terminating source impedance: $Z_{\text{S}} = 340 \ \Omega \parallel -1,9 \ \text{pF}$ Terminating load impedance: $Z_{\text{L}} = 340 \ \Omega \parallel -1,9 \ \text{pF}$

		min.	typ.	max.	
Nominal frequency	f_{N}	_	360,00	_	MHz
(center frequency between 3 dB points)					
Minimum insertion attenuation					
(including loss in matching elements)	$lpha_{min}$	_	4,3	5,0	dB
Amplitude ripple (p-p)					
f _N -67,7kHz f _N +67,7 kHz		_	0,6	3,0	dB
f _N -80,0kHz f _N +80,0 kHz			0,9	4,5	dB
Passband width					
$\alpha_{\text{rel}} \leq 3.0 \text{ dB}$	$B_{3,0dB}$	_	315		kHz
Group delay ripple (p-p)					
f_N -67,7 kHz f_N +67,7 kHz		_	0,5	1,8	μs
Relative attenuation (relative to α_{min})	α_{rel}				
$f_N \pm 400 \text{ kHz} \dots f_N \pm 600 \text{ kHz}$		24	32	_	dB
$f_N \pm 600 \text{ kHz} \dots f_N \pm 800 \text{ kHz}$		38	48	_	dB
$f_N \pm 800 \text{ kHz } f_N \pm 1,6 \text{ MHz}$		42	48	_	dB
$f_N \pm 1,6 \text{ MHz} \dots f_N \pm 5,0 \text{ MHz}$		* 52	54	_	dB
$f_N \pm 5.0 \text{ MHz} \dots f_N \pm 30.0 \text{ MHz}$		55	62		dB
Impedance within the pass band					
Input: $Z_{IN} = R_{IN} C_{IN}$		_	340 1,9	_	Ω pF
Output: $Z_{\text{OUT}} = R_{\text{OUT}} C_{\text{OUT}}$			340 1,9	_	Ω pF
Temperature coefficient of frequency 1)	TC _f	_	- 0,036	_	ppm/K ²
Turnover temperature	T_0		28		°C

¹⁾ Temperature dependence of f_c : $f_c(T) = f_c(T_0)(1 + TC_f(T - T_0)^2)$

 $^{^*)~}$ In the frequency range from 362,5 MHz to 364,0 MHz there exists one spurious response. The minimum attenuation α_{rel} of this spurious response is more than 48 dB.



B4847

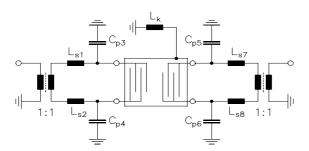
Low-Loss Filter for Mobile Communication

360,00 MHz

Data Sheet



Test matching network to 50 Ω (element values depend on PCB layout):



$$\begin{array}{l} L_{s1} = L_{s2} = 18 nH \\ C_{p3} = C_{p4} = 1,2 pF \\ C_{p5} = C_{p6} = 1,2 pF \\ L_{s7} = L_{s8} = 18 nH \\ L_{k} = 68 nH \end{array}$$



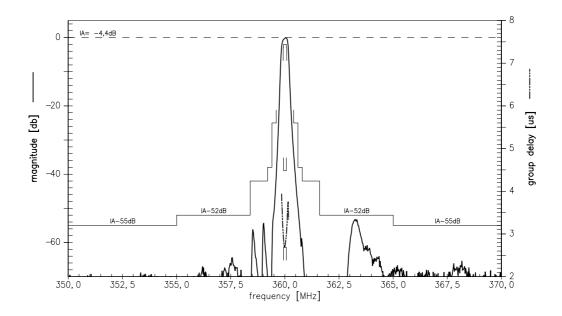
Low-Loss Filter for Mobile Communication

360,00 MHz

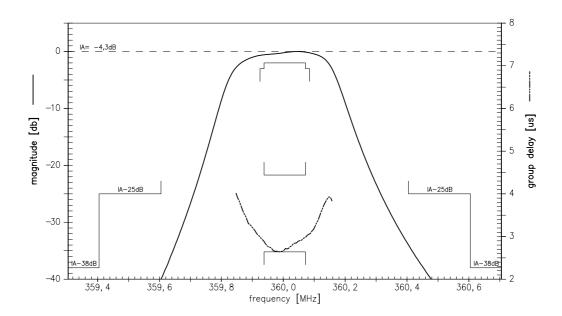
Data Sheet



Transfer function:



Transfer function (pass band):





Low-Loss Filter for Mobile Communication

360,00 MHz

Data Sheet



Published by EPCOS AG Surface Acoustic Wave Components Division, SAW MC WT P.O. Box 80 17 09, 81617 Munich, GERMANY

© EPCOS AG 2002. Reproduction, publication and dissemination of this brochure and the information contained therein without EPCOS' prior express consent is prohibited.

Purchase orders are subject to the General Conditions for the Supply of Products and Services of the Electrical and Electronics Industry recommended by the ZVEI (German Electrical and Electronic Manufacturers' Association), unless otherwise agreed.

This brochure replaces the previous edition.

For questions on technology, prices and delivery please contact the Sales Offices of EPCOS AG or the international Representatives.

Due to technical requirements components may contain dangerous substances. For information on the type in question please also contact one of our Sales Offices.